

Tracker Vehicle Crime Index

July 2019 - June 2020



Hijacking

Most affected towns

Theft

Gauteng

KwaZulu-Natal

Western Cape



Hijacking

Theft

Johannesburg
Soweto
Pretoria

Pretoria
Johannesburg
Roodepoort

Hijacking

Theft

Durban
Umlazi
Pietermaritzburg

Durban
Chatsworth
Phoenix

Hijacking

Theft

Mitchells Plain
Khayelitsha
Cape Town

Cape Town
Khayelitsha
Mitchells Plain

Mpumalanga

Eastern Cape

North West



Hijacking

Theft

eMalahleni
KwaGqoka
Delmas

eMalahleni
Secunda
Mbombela

Hijacking

Theft

Ibhayi
Motherwell
Port Elizabeth

Port Elizabeth
Mthatha
Ibhayi

Hijacking

Theft

Rustenburg
Brits
Hebron

Rustenburg
Brits
Potchefstroom

Limpopo

Free State

Northern Cape



Hijacking

Theft

Burgersfort
Polokwane
Dennilton

Polokwane
Marble Hall
Mokopane

Hijacking

Theft

Bloemfontein
Sasolburg
Senekal

Sasolburg
Bloemfontein
Welkom

Hijacking

Theft

Dikking
Lime Acres
Moeswal

Kuruman
Kimberley
Hartswater

Hijacking

Time of day and day of the week

Theft

Most hijackings are reported

Tuesday
through to
Saturday
between
11:00 - 00:00



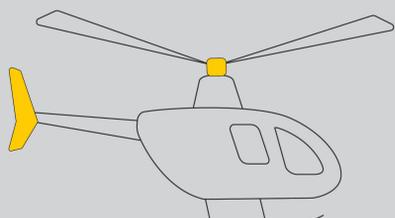
Most theft is reported

Saturday
followed by
Friday
between
11:00 - 15:00

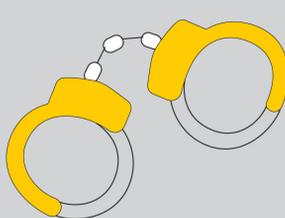
Crime Trends

Before lockdown, the number of vehicle crime activities rose nationally by 11% year-on-year, driven mainly by hijacking with an increase of 21%. Hostage taking is still a daily occurrence and remains a huge concern.

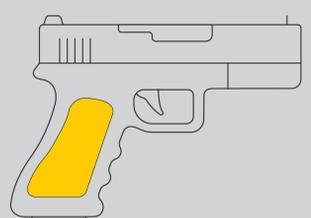
Tracker Recovery Statistics



Number of vehicles recovered
5447



Number of arrests
819



Number of firearms recovered
39

Vehicle crime trends based on Tracker data from the company's more than 1.1 million installed vehicle base

